

Our flagship, the 530 LXF, is a landmark model for the marine industry. All major components utilize Epoxy-Infusion using Carbon Fiber / E-Glass providing improved superior structural stability, strength and a Class-A finish creating unsurpassed performance. Packed with unique features like the dual port and starboard hydraulic beach platforms

creating an extended cockpit entertainment area, and a cabin down below with a master stateroom, convertible sofa-to-berth entertainment/sleeping area, aft berth, galley, separate head and separate shower... all with the most luxurious appointments ever found in a model this size.



Epoxy-Infused Hull

The Epoxy-Infused hull using
Carbon Fiber / E-Glass provides
improved superior structural stability,
strength and a Class-A finish, creating
unsurpassed performance.





Digital Helm

Control on-board systems with the touch of a screen. Garmin screens encased in glass bezels provide the technological touch you've come to expect, as well as the seamless, modern styling they represent. The Garmin GRID (Garmin Remote Interface Device) is a control pad with mouse that allows you to access and control all Garmin screens aboard the 530.





Scout's Patent Pending Articulating Rocket Launchers w/ SureShade

With the touch of a button, you can electronically raise or lower the hardtop mounted rocket launchers. When the SureShade retractable awning is deployed, the rocket launchers will also lower electronically. Having the rocket launchers articulate not only provides an added unique feature to the boat, but also helps with ease of loading/unloading rods. (optional equipment)




Seakeeper Gyro Stabilizer System

Fully integrated into the 530 LXF, your standard Seakeeper 6 Gyro Stabilizer will provide you incredible comfort out on the water. Spin it up, and enjoy stability in the open seas as if you were on solid ground.

Dual Hydraulic Beach Platform

Dual electronically-actuated hydraulic beach platforms on the port/starboard sides provide safe and easy access while boarding, de-boarding, and the ideal launch pad for water sports activities. When deployed, they create 17' of beam deck, ideal for entertaining with 150 sq. ft. of cockpit space, or when raised, 105 sq. ft. of fishing space. In addition to that, we have dual aft cockpit transom doors that fold out of the way making navigating the stern a breeze.



Luxurious Interior

The appointments down below are unmatched in a model this size.

You'll feel like you're stepping into a private jet, or a luxury home. Private master stateroom, convertible sofato-berth, private aft berth, enclosed separate shower, enclosed separate head, galley and hanging closet...and plenty of other hidden storage.





Pick Your Performance

Choose from four or five engine configurations to meet your needs.

With incredible performance achieved with each outboard setup, you can choose the perfect option for you based on your appetite.



LXF Concierge

Your 530 LXF will be personally delivered by our product specialist and certified USCG 100T Master Captain, Josh Slayton. Mr. Slayton will not only deliver the boat to you, but he will also fully explain every innovative feature on the model as well as ensure you are completely comfortable with your 530 experience. It's a personal, professional touch like no other.

































530 LXF SPECIFICATIONS

50.50 (10.00
Length:
Beam:
Dry Weight w/o Engines (aprx)
(Epoxy-Infused Hull w/ Carbon/E-Glass):
Dry Weight w/ Quad Yamaha 425's (aprx):
Dry Weight w/ Quint Yamaha 425's (aprx):
Dry Weight w/ Quad Mercury V10 400's (aprx): 30,760 lbs / 13,953 kg
Dry Weight w/ Quint Mercury V10 400's (aprx): 31,455 lbs / 14,268 kg
Dry Weight w/ Quad Mercury 600's (aprx):
Diesel Tank Capacity: 80 gal / 303 L
Fuel Capacity:
Fresh Water Capacity: 100 gal / 379 L
Holding Tank Capacity (Black Water):
Holding Tank Capacity (Gray Water):
Deadrise:
Minimum HP:1,700 HP / 1,268 kW
Max HP: 2,400 HP / 1,791 kW
Draft (aprx):
Cockpit Baitwells (x2):
Cabin Headroom:
Bridge Clearance (to top of hardtop; no tower): 9' 8" / 2.95 m





FLOORING CABINETS

STANDARD EQUIPMENT ___

Deck

- Upholstery Your Selection of Color Package • Full 360 Degree Bolster Cushions
- Adjustable Captain's Helm Chair
- Helm Area Seating for 7
- LED Lighted Storage Boxes
- LED Lighted Service Areas
- (8) Pull Up Flush Mount Cleats
- S.S. Flush Mount Gunnel Rod Holders
- Phender Pro Sets: (6) Receivers & (6) Pins
- Forward Sun Lounge and Dry Box
- Forward Port & Stbd Glove Boxes
- Glass Helm Enclosure
- Port & Stbd Aft Beach Platforms Creating 17'6" Beam Deck
- Aft Under Deck Systems Room
- Port & Stbd Aft Fish Boxes
- . Split Aft Transom Baitwells w/ Aerators
- Transom Access Door on Both Sides
- Full Beam-to-Beam Transom Walk Thru Platform
- Herculan Synthetic Teak Helm, Bow Tables, Bow Area, Beach & Transom
- Platforms, Cockpit Area · Cockpit Island w/ Forward Facing Bench
- Seating • Cockpit Island w/ Aft Facing
- Bar Stools
- Cockpit Island w/ Cooler, Sink, Cutting Board
- Cockpit Island w/ Electric Grill
- · Cockpit Island w/ Drawer Refrigerator
- Aft Facing Stadium Seating for 3 People
- · Under Seat Storage Area Stbd Side for Dive Tanks, Gear and/or Survival Raft
- Under Seat Dedicated Area for Included Safety Gear Port Side

- Lockable In-Deck Rod Storage
- (7) Vertical Rod Holders Along Transom
- Electric Reel Plugs
- Bow Camera
- Bow Pop-Up Ambient Lighting
- Shrink Wrap

Systems

- Fischer Panda 15kW Generator
- Anchor & Windlass w/ Fresh Water Washdown Hose
- Lewmar Windlass w/ Bow & Helm Controls
- 44 lb. Delta S.S. Anchor
- Twin Bow Electronically Actuated Tables
- Battery Chargers
- Water Heater (11 gal)
- Windshield Wiper & Wash
- Retractable Fresh & Raw Water Hose
- Air Conditioning / Heat Unit for Cabin (16,000 BTU Dedicated)
- Air Conditioning / Heat Unit for Helm Area (16,000 BTU Dedicated)
- Microwave Oven
- Two-Burner Electric Stovetop
- Black Water Holding Tank w/ Overboard Discharge
- Grey Water Holding Tank w/ Overboard Discharge
- Apple TV Equipped
- Sliding Helm Glass Side Windows
- Dual Aft Baitwells w/ Separate Lids
- Heated Helm Seats & Seat Backs Port & Sthd
- Proportional 24V Bow Thruster
- Seakeeper 6 Gyro Stabilizer System
- (2) 50 Amp Glendinning 35' Shore Power Cord Reel

- Carbon Fiber Epoxy-Infused Full Core Double Stepped Efficiency Hull
- Carbon Fiber Epoxy-Infused Stringer Grid System
- Infused Fiberglass Deck
- Recessed S.S. Coaming Hand Rail
- Zipwake Trim Control System
- Seachest Raw Water Management System
- Self Bailing Deck

Topside Electronics

- CZONE Digital Switching
- Fusion Head Unit w/ Bluetooth Capability
- Forward Bow Stereo Control Remote
- JL Audio Speakers (12) • JL Audio 10" Subwoofers (4)
- JL Audio Amplifiers (3) • Garmin 24" MFD in Helm
- Garmin 12" MFD in Overhead Helm
- Garmin 8617 MFD Behind Port Mezzanine Seat

Cabin

- · Cabin / Salon Mounted Garmin MFD
- (2) 32" LED TVs
- Drawer Refrigerator
- Built-in Wine Cooler Refrigerator
- Drawer Freezer w/ Internal Ice Maker
- Galley Sink
- Enclosed Shower Room w/ Door & Skylight
- Enclosed Head Room w/ Door & Skylight
- Overhead Salon Skylight w/ Automatic Shade
- Queen Stateroom
- Forward Stateroom Window w/ Electric Shade
- · Enclosed Double Berth Aft
- Rod Storage Under Queen Bed
- Electronically Actuated Pedestal Dining Table
- Dining Table Couch Converts to Single Bed
- Hanging Closet

OPTIONAL EQUIPMENT

- Custom Metallic Color Option
- Full Hull Color Midnight Blue
- Full Hull Color Alpine Gray

Color Upgrades

. Transom Center Accent Panel to

Optional Custom Painted Accent Stripe(s)

(Water line) - Custom Color

Optional Custom Painted Engines

Midnight Edition

Frame, Black Split Bow Rails Rocket Launchers Black Faceplate, Black Rubrail, Gunmetal Speakers (unless luxe upgrade is ordered, speakers will be white) & Antennas, Black Light Bar (Some items optional, will be black if ordered along with Midnight Edition)

Garmin Screens

• Garmin Display (1) 9224 (port

Transducers

- Radar • GMR 434 XHD3 Marine Open
- GMR Fantom 54 Marine Open Array Radar

VHF

- Garmin VHF 315 Radio
- FLIR M332 Pan & Tilt

- Full Hull Color Black
- Full Hull Color Crystal Blue

- · Custom Paint Underside of Hardtop to Match Hull Color
- Match Gel Coat Color

Painted Boot Stripe

Black Powder Coat Hardtop

Garmin Transducers

Garmin B175L / B175H

Array Radar

- Garmin VHF 800 AIS Radio w/ VHF 315

- FLIR M232 Pan & Tilt

FLIR M364C Pan & Tilt w/ Color Camera, High Resolution &

Stabilized Gyro • FLIR M364S Pan & Tilt w/ Higher Resolution & Stabilized Gyro

Stereo

- Deluxe Stereo Upgrade (Includes: ALL Painted LUXE speakers, (1) additional 10" Sub, (2) additional 8.8 speakers, (2) additional amps)
- Sirius XM Radio • Sirius XM Weather/Fish Mapping

Receiver

- **Cushion Colors** Standard Cushion Package
- Heritage Cushion Package
- Grigio Cushion Package
- Cayenne Cushion Package Bianca Cushion Package

- Canvas / Upholstery Forward Deck Shade Canvas
- Forward Sun Protection Cover • Inclement Weather Aft Enclosure
- Inclement Weather Side Enclosure Aft Sun Protection Cover

Cabin Cabinetry Color Updates Modella Interior

- (standard cabinetry and flooring Grigio Nero Upgraded Interior
- Cabinetry and Flooring Package Liscia Bianca Upgraded Interior Cabinetry and Flooring Package

• Paris Marrone Upgraded Interior

Second Row Seating Options

and Flooring Package

Cabinetry

 Standard Second Row Seating Setup w/ Foward Facing Couch (Summer kitchen w/ barstools in cockpit)

Reversed Second Row Leaing

Post w/ Aft Facing Couch & Removable/Stowable Cockpit Table (Summer kitchen forward)

Leaning Post Options

- Cockpit Island w/ Pull-Out Trash Unit
- Eskimo 540 Fish Ice Machine Manual Ice Machine

Selection Valve Fish Box or Cooler Box **Premium Systems**

Water Maker **Freezer Box Options**

- Leaning Post Bench Seat
- Insulated Freezer Box Starboard Fish Box Double Cold Plate
- · Leaning Post Bench Seat Insulated Cooler Box and Stbd Fish Box Double Cold Plate (selecting both options requires

Seakeeper

• Seakeeper 6 (standard)

a dual system condensing unit)

Custom Color Accent Lightning

• Seakeeper 9 **Upper Station** Upper Helm Flybridge

Scout White Upper Station

Accent Bolt

- **Underwater Lights** • (2) LED Lumishore Underwater Lights (SMX 153); (2) on
- (2) LED Lumishore Underwater Lights (SMX 53); (2) on

Lights (SMX 53); (2) on

- (4) LED Lumishore Underwater Lights (SMX 153); (2) on Transom;(2) on Fwd Step • (4) LED Lumishore Underwater
- Transom;(2) on Fwd Step • (6) LED Lumishore Underwater Lights (SMX 153); (2) on Transom;(2) on Each Step
- (6) LED Lumishore Underwater Lights (SMX 53); (2) on Transom;(2) on Éach Step

Lights (SMX 153): (4) on

Transom:(2) on Each Step

(8) LED Lumishore Underwater

• (8) LED Lumishore Underwater Misc. Electrical Lights (SMX 53); (4) on · Compressed Air Toy Inflator & Transom;(2) on Each Step

Cameras

TV

Cabin Mount

• (2) Baitwell Cameras

• Antenna for Local Digital Channels

Thru-Hull

KVH TV3

only)

Internet Options

Tracphone KVH V30

Starlink Internet (hardware

Hardtop Accessory Colors

Custom Painted KVH Data

• Custom Painted TV Dome

Painted Hardtop Arch for

Hardtop Rocket Launchers

Electronically-Actuated Antenna

Mounts (includes VHF, mast

light, and standard AM/FM

• Emergency 6pax Life Raft

Hardtop Mounted Spotlight

• Outriggers (Taco GS500XL PC

Retractable Glass Sunroof in

Hot Water Shower on Deck

Carbon Fiber Steering Wheel

Black Edson Steering Wheel

Teak / Carbon Fiber Edson

Gussi Steering Wheel

• S.S. Tow Hook, Double Bridle

Cranking w/ 20 ft Carbon Fiber

Mounted on Hardtop

Multiple Electronics

Misc. Hardtop Options

antenna)

(Chrome)

Poles)

Hardtop

Hardware

Sure Shade Aft

Custom Painted FLIR

Custom Painted Radar

Train Horn • 230V / 50Hz Incl. Shore Power & Onboard Equipment

- Electric Reel Plugs (1 Set)
- Lumitec Light Bar (1, 2, or 3) Phone to Garmin via HDMI (stream your phone to display on your Garmin Screen - only
- available w/ 8600/9000 Garmin series) Security System – GOST Nav-
- Tracker 1.0 · Wireless Active Mount Phone

Charge

- Misc. Plumbing
- · Arid Dry Bilge System
- City Water Hookup Engine Flush Kit (Quad Motors)

• Engine Flush Kit (Quint Motors) Hardtop Shower Heads

- **Misc. Deck Options** Additional Pair of Standard Retractable Rocket Launchers
 - Flush Mount Rod Holders Additional Pair of Swivel
 - Flush Mount Rod Holders · Additional Phender Pro Pair
 - · Additional Set of Rod / Cup Boarding Ladder Receivers
 - Both Sides · Lewmar Rode Counter at Helm

Holders

- Real Teak Upgrade Full Deck Real Teak Release Marine Battle Saddle
- Storage Under Bilae Lid Rocket Launcher Table (available for reversed I/n

• Stern Anchor w/ Dedicated

option only)

- Misc. Cabin Options Cabin Mounted Mini Safe
- Central Vacuum Cleaner · Dehumidifier For While On Lift

Misc. Options • Knife & Plier Holders Cut into

Ceramic Coating Ceramic Coating Applied at Scout Factory

Leaning Post









For inquiries, contact

Alan Lang
Director of Sales & Marketing
(c) 843.200.3060

LXF ConciergeCaptain Josh Slayton
(c) 843.327.9827

2531 Hwy 78 West, Summerville, SC 29483 scoutboats.com

Disclaimer: Model specifications and available features are subject to change.